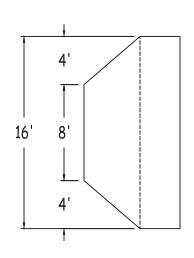
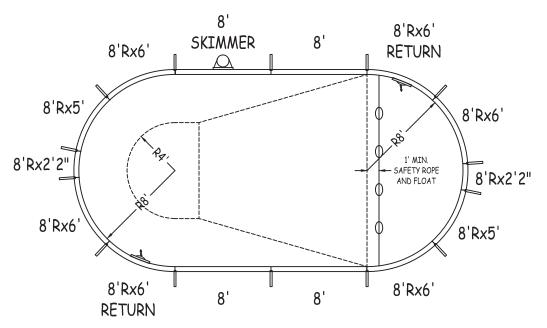
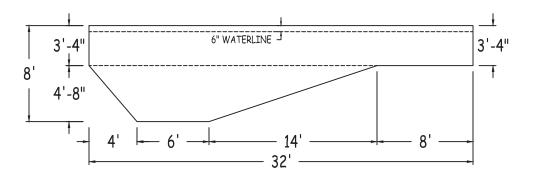
IN ACCORDANCE WITH ANSI/APSP/ICC-5 2011, THE INSTALLER IS RESPONSIBLE FOR PLACING ONE SKIMMER FOR EVERY 800 SQUARE FEET OF SURFACE AREA AND ONE RETURN FOR EVERY 300 SQUARE FEET OF SURFACE AREA.







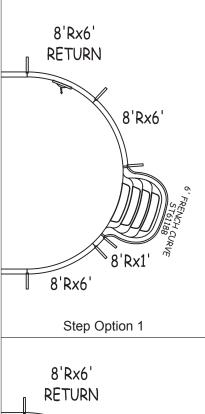


42" STEEL PANELS PERIMETER: 82'-4" VOLUME (US GaI):	15000
	56800
LSOV00S1632-15 LINER (ft²): 512 DATE: 1/1/2015 DSR:	69
KIT#: OV00S1632 COVER (ft²): 612 SCALE: 1/8" = 1'-0"	



DIVING/SLIDING EQUIPMENT SHALL BE DESIGNED FOR SWIMMING POOLS AND SHALL BE INSTALLED IN ACCORDANCE WITH THE DIVING/SLIDING EQUIPMENT MANUFACTURER'S SPECIFICATIONS. PLEASE CONTACT THE DIVING/SLIDING EQUIPMENT MANUFACTURER FOR THEIR SPECIFICATIONS.

MEETS DEPTH AND SHAPE MINIMUM STANDARD ANSI/APSP/ICC-5 2011



8 RX6
RETURN

8'Rx5'3"

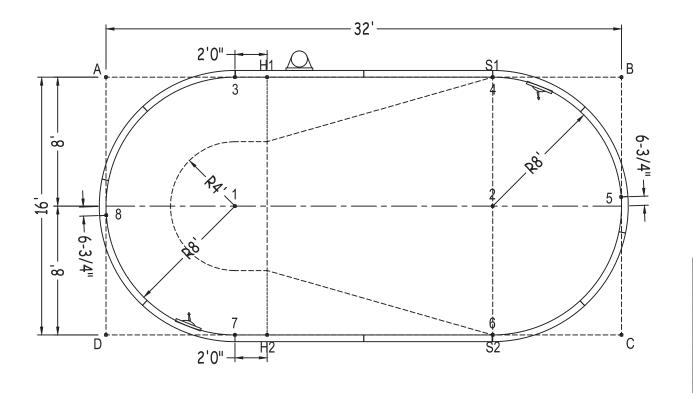
8'Rx5'6"

Step Option 2

SHEET: 1 OF 2

Cente	er To Center	5 to 6	11'-8 1/2"
1 to 2	16'-0"	5 to 7	25'-5 1/2"
D	iagonals	5 to 8	31'-11 3/4"
S1toS2	16'-0"	6 to 7	16'-0"
H1toH2	16'-0"	6 to 8	25'-1 1/4"
S1toH1	14'-0"	7 to 8	10'-10 3/4"
S2toH2	14'-0"		
S1toH2	21'-3"		
H1toS2	21'-3"		
3 to 4	16'-0"		
3 to 5	25'-1 1/4"		
3 to 6	22'-7 1/2"		
3 to 7	16'-0"		
3 to 8	11'-8 1/2"		
4 to 5	10'-10 3/4"		
4 to 6	16'-0"		
4 to 7	22'-7 1/2"		
4 to 8	25'-5 1/2"		

	4	Op To	9	2000
Part number	Description	QTY	άτγ	QTY
ST0960002X	8'	3	3	3
ST0960002*	8' SKIMMER	1	1	1
RA0720961X	8'Rx6'	4	4	2
RA0720961*	8'Rx6' RETURN	2	2	2
RA0660961X	8'Rx5'6"	-	-	1
RA0630961X	8'Rx5'3"	-	-	1
RA0600961X	8'Rx5'	2	1	1
RA0260960X	8'Rx2'2"	2	1	1
RA0120960X	8'Rx1'	-	1	-
Brace	Brace	14	14	13
IPC-STKPK25	REBAR STAKE 18" 25PC	2	2	2
IPC-HDWSTRT150	BOLT STR 3/8-16X1" C/W NUT 150PC	2	2	1
ST6118B	THKSHT STEP FRENCH CURVE 6'	-	1	-
ST8118B	THKSHT STEP FRENCH CURVE 8'	-	-	1



	Α	В	С	D
1	11'-3 3/4"	25'-3 1/2"	25'-3 1/2"	11'-3 3/4"
2	25'-3 1/2"	11'-3 3/4"	11'-3 3/4"	25'-3 1/2"
3	8'-0"	24'-0"	28'-10 1/4"	17'-10 3/4"
4	24'-0"	8'-0"	17'-10 3/4"	28'-10 1/4"
5	32'-10"	7'-5 1/4"	8'-6 3/4"	33'-1 1/4"
6	28'-10 1/4"	17'-10 3/4"	8'-0"	24'-0"
7	17'-10 3/4"	28'-10 1/4"	24'-0"	8'-0"
8	8'-6 3/4"	33'-1 1/4"	32'-10"	7'-5 1/4"
S2	28'-10 1/4"	17'-10 3/4"	8'-0"	24'-0"
S1	24'-0"	8'-0"	17'-10 3/4"	28'-10 1/4"
H2	18'-10 1/2"	27'-2 1/2"	22'-0"	10'-0"
H1	10'-0"	22'-0"	27'-2 1/2"	18'-10 1/2"
Α	-	32'-0"	35'-9 1/4"	16'-0"

OVAL 16-0 X 32-0 DWG #: LSOV00S1632-15

DATE: 1/1/2015 SHEI

SHEET: 2 OF 2